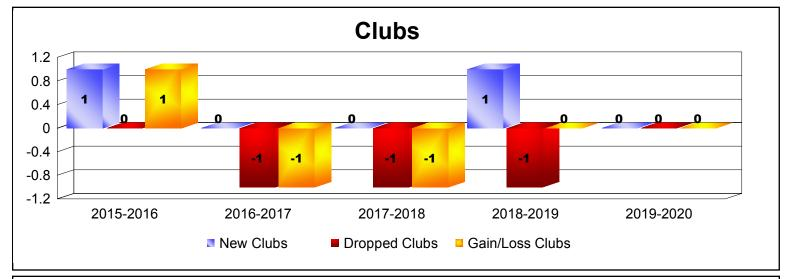
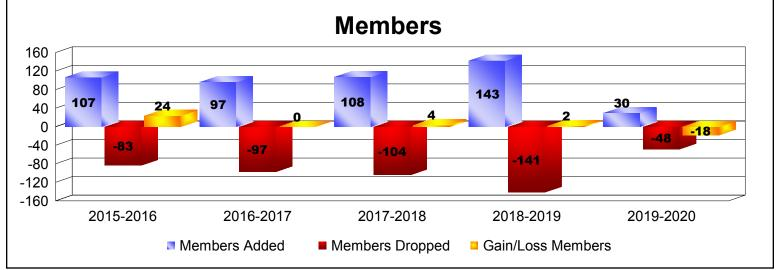
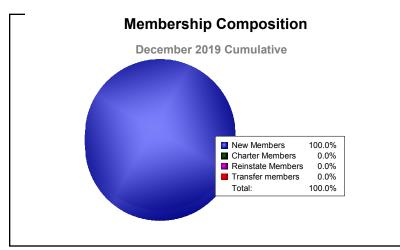
District 11 C2

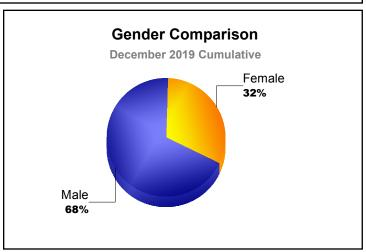
As of December 2019 Cumulative

Year	New Clubs	Dropped Clubs	Gain/ Loss Clubs	New Members	Charter Members	Reinstate Members	Transfer Members	Total Member Added	Total Members Dropped	Gain/ Loss Members
2015-2016	1	0	1	71	30	5	1	107	-83	24
2016-2017	0	-1	-1	89	2	1	5	97	-97	0
2017-2018	0	-1	-1	103	0	3	2	108	-104	4
2018-2019	1	-1	0	99	24	15	5	143	-141	2
2019-2020	0	0	0	30	0	0	0	30	-48	-18
Average	0	-1	0	78	11	5	3	97	-95	2









MBR0065 Page 1 of 1 1/6/2020 4:35:25AM